

TRBOnet Mobile Client 2.7.xxx

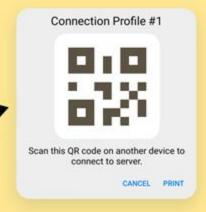
WHAT'S NEW



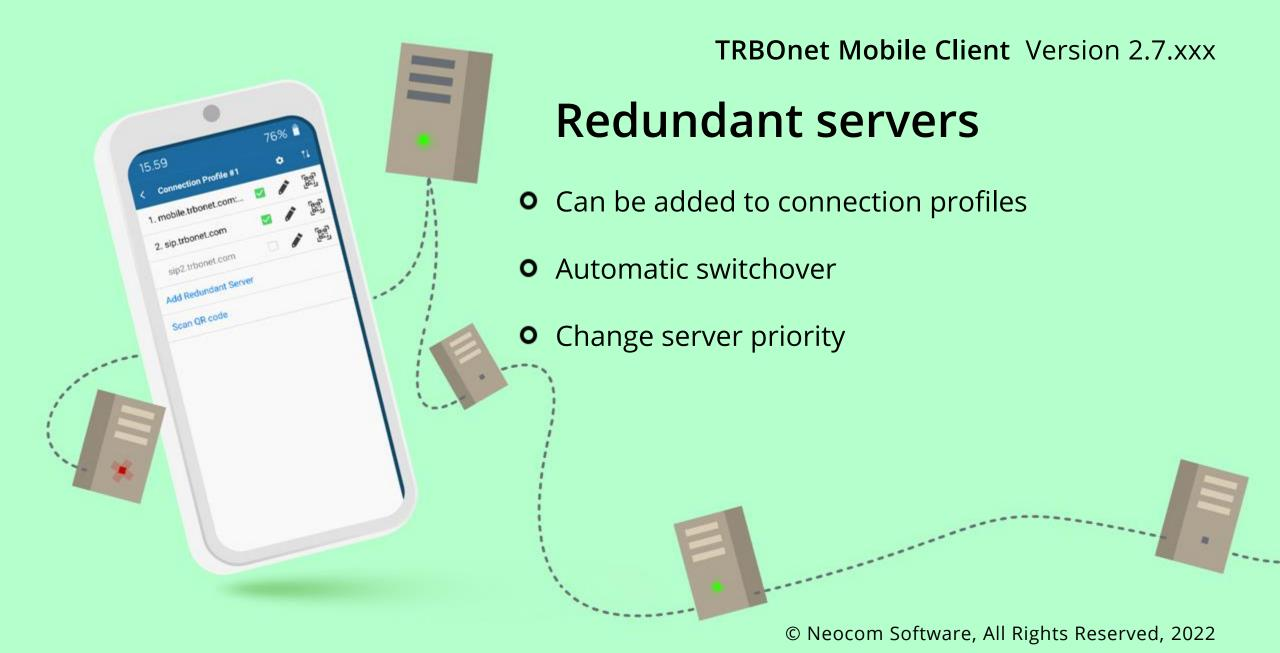
 Profile includes IP address of the server, SIP ID and password.

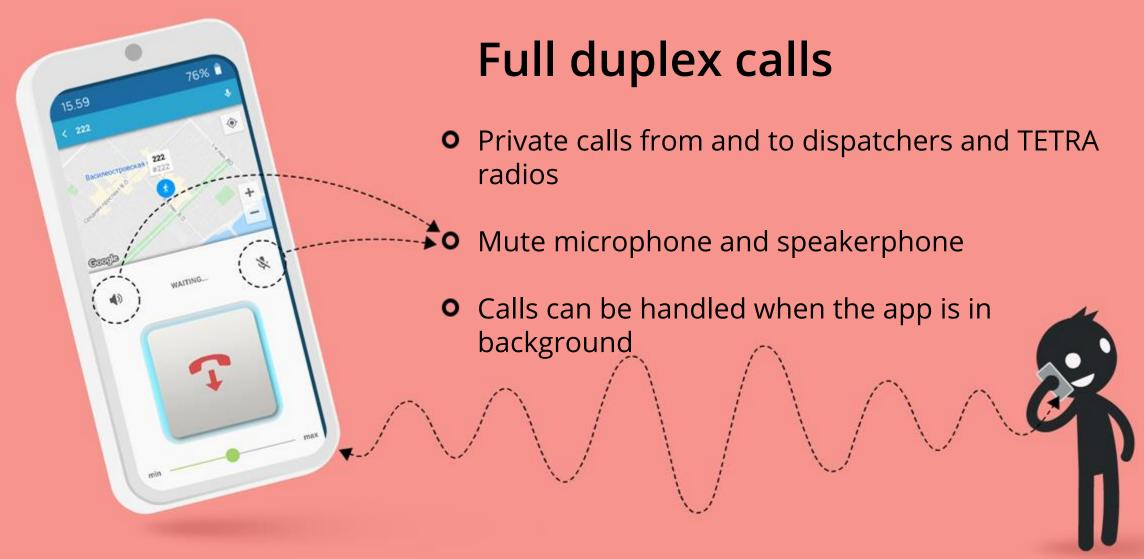
Multiple profiles and quick profile change.

• Share profiles via QR codes for fast connection setup.



© Neocom Software, All Rights Reserved, 2022








Taskbar and quick buttons

• Easily switch between tabs

 Available modules are configured via POC profile in TRBOnet





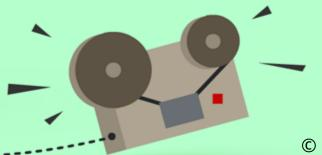
Call history

- Call details
- Return recent calls



Call recording

- Call recording and instant playback (must be enabled in PoC profile)
- Access recordings via Call History
- Adjust the storage limit in the app settings





Pop-Up controls and quick actions

- Push-To-Talk, Full-Duplex calls, messaging, Request-To-Talk, Favourites
- Long-press a contact to open the Push-To-Talk window







Assign actions to hardware buttons

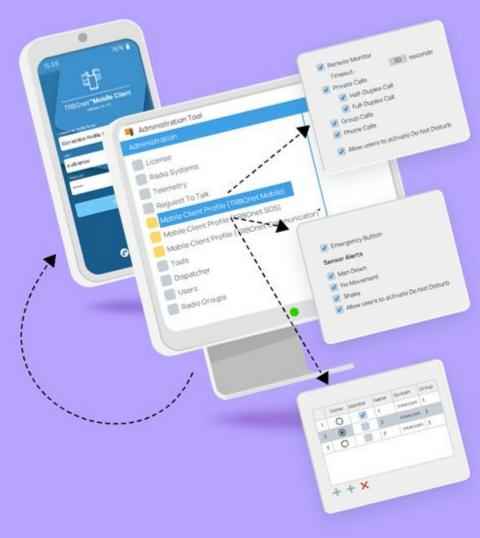
 Push-To-Talk, Emergency and Channel Change actions can be assigned to hardware buttons using key codes

The application must run in the foreground and the smartphone must be unlocked



- Online and offline dispatchers
- Shows how many dispatchers are logged in under the same account
- Message history





Flexible configuration

- Select which modules and modes are available to users or group of users
- Support for multiple configuration profiles
- Safety features can be enforced remotely
- User can be forced to listen to set channels







Home channel announcement

• The app says home channel aloud for nondisplay devices, Bluetooth RSM etc. (TTS and language pack required)



Support for Telo 300K

- New user interface for the smaller screen
- Full-duplex calls, Channel change, Group and private calls, Request To Talk, Emergency alerts





Support for Estalky E550

- New user interface for the smaller screen
- Incoming Full-duplex calls, Channel change, Group and private calls, Request To Talk, Emergency alerts





Support for landscape and portrait modes

- Open the login screen of the app and simply turn your device to select a screen orientation
- The app locks its orientation after login
- Auto rotation must be enabled on your device





© Neocom Software, All Rights Reserved, 2022