

What's New Release 3.0



Revamped messaging

• You can respond to or forward a message.

• New message statuses: sent, delivered, read and error.



- Quick video and audio messages.
- Other improvements, such as online status of your contacts, message search, image preview, automatic attachment download.



New file transfer

- ▶ Image preview.
- File size information.

- 29 Kb
- Auto download small files when you open the chat.
- Auto resume interrupted downloads.



Quick video messages

- Take a video and share it using the camera icon or within the chat.
- Videos are optimized for size and quality. A video message is limited to 2Mb, or 20 seconds in length.
- Received video messages are available within the chat.




Push-To-Talk button mode

- Toggle press once to talk and press again when you finish talking
- Hold to Talk press and hold the button until you finish talking



Use wired headset buttons as Push-to-Talk

• Press answer/end button to transmit, press again to stop transmission. Press forward/backward button to change the home channel.



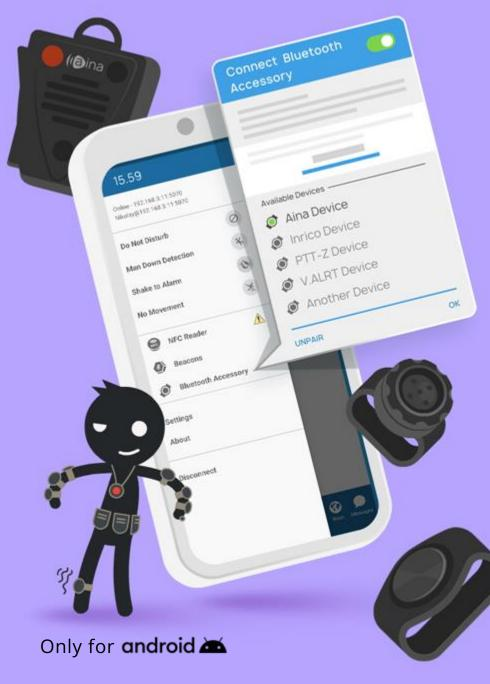
SETTINGS

PUSH-TO-TALK BUTTO

USE WIRED HEADSET BUTTONS AS PTT

S

GROUP CALL



Bluetooth accessories

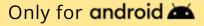
- Select a Bluetooth SPP or LE device to connect to and remap the buttons if needed.
- Auto connecting to Paired Bluetooth accessories.
- For example, Bluetooth SPP (Serial-Port-Profile) devices - RSM (AINA, Inrico, etc), Bluetooth LE (GATT) devices - PTT buttons (PTT-Z, V.ALRT, etc).

Inrico

Remap buttons using key codes (added input devices)

• Remap a smartphone physical buttons or USB OTG/Bluetooth input device buttons to execute an action.

PT



15.59

76%

24

none

none

ices, the app must run ind and the screen must be on ed buttons to work

0 25

To change a button key code, select it and then press and release the device

button you want to map

PUSH-TO-TALK

EMERGENCY

CHANNEL UP

CHANNEL DOWN

REQUEST TO TALK




Improved task management

- Change the status of a task easily. The app will show available statuses depending on the current status.
- Overdue task indication.



Auto theme selection

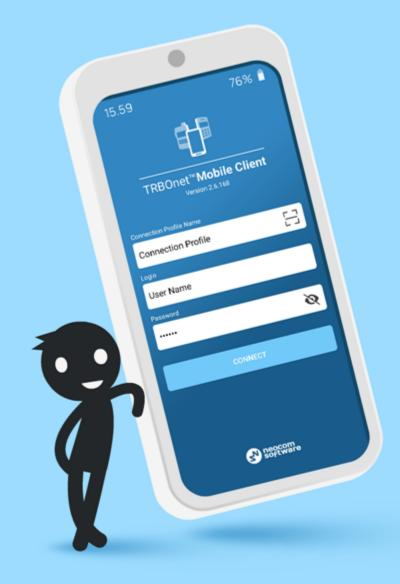
• The application will turn on the light or dark mode depending on the system settings.



• You can choose between the light or dark mode, or system default in the app settings.

Only for android 📥

333



What's New Release 2.9



GROUP CALL

• Use *Request to Talk* to send a call back request to the dispatcher.

• Respond to incoming calls during the hang time.



Assign RTT to hardware button

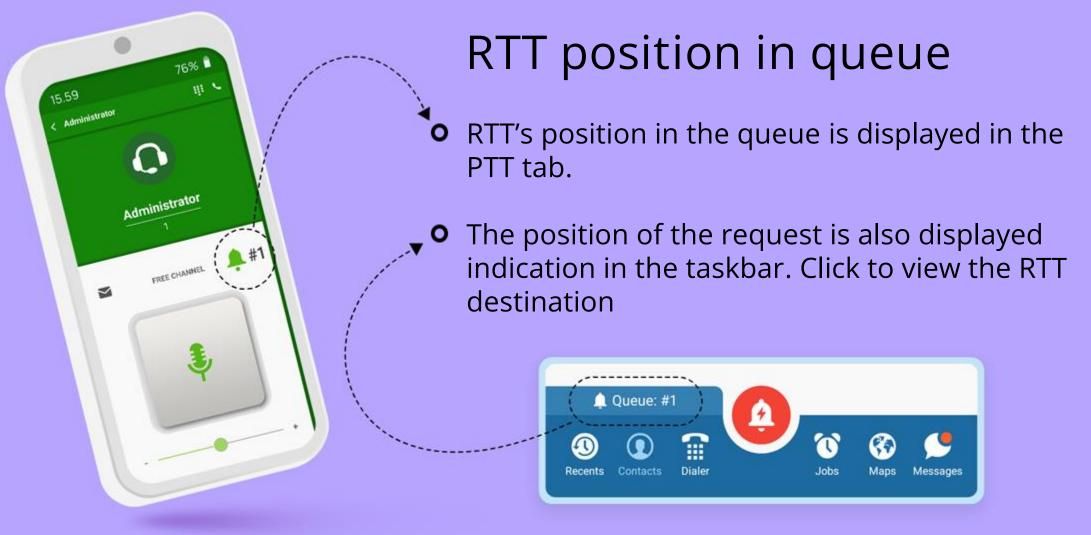
- Send RTT at the press of a button.
- The application must run in the foreground and the smartphone must be unlocked.



DTMF support

- Send DTMF tones during a call.
- Use DTMF tones to acknowledge alarms raised via Alarm Escalation (an Alarm Management feature).








Support for Talkpod and Boxchip devices

• Talkpod models: N50A, N56A, N57A, N58A, N59A.

 Boxchip models: S900, S900A, S900B, S900_Plus, S900A_Plus, S900B_Plus, H600, H600A, H600B, S900Plus.



What's New Release 2.8



NFC tags

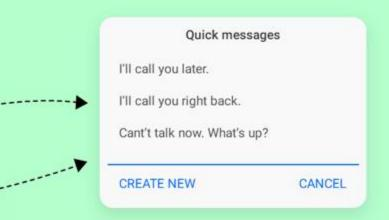
- NFC tags can be placed on a map like normal iBeacons. When a mobile device detects a tag registered with TRBOnet, it will show on this tag.
- NFC tag IDs must have the following format: NSI#[major ID]:[minor ID] An NFC tag can be positioned on the map as an iBeacon with these major and minor IDs.
- The NFC mode must be activated, the application must run in the foreground and the device must be unlocked.

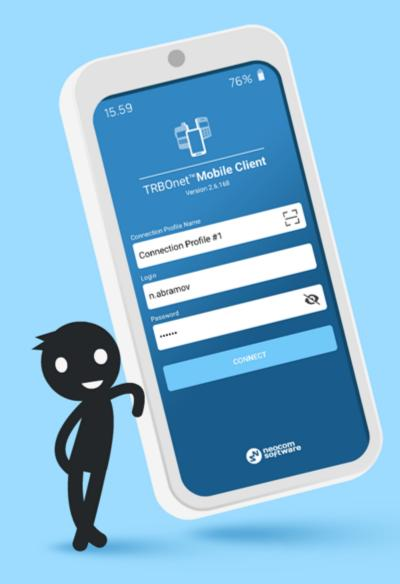


Quick messages

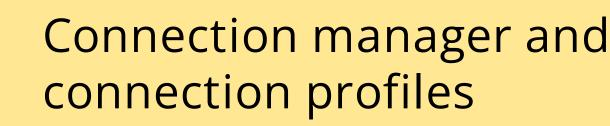
• Pre-defined text responses to incoming alerts, RTTs and full-duplex calls [Android].

• Quick replies to incoming text messages.

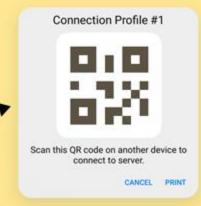




What's New Release 2.7



- Profile includes IP address of the server, SIP ID and password.
- Multiple profiles and quick profile change.
- Share profiles via QR codes for fast connection setup.



76%

R

Connection Profile #3

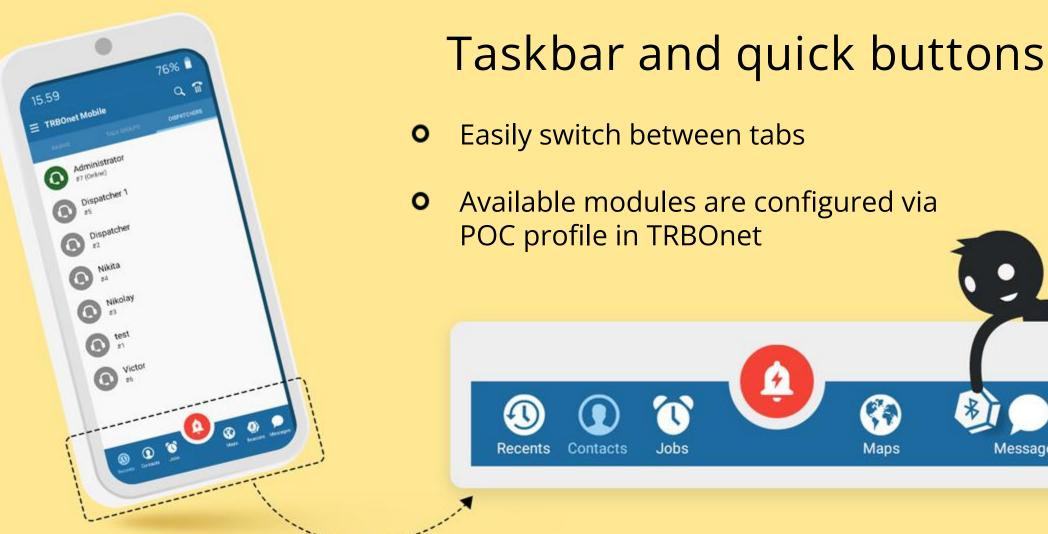
Scan QR co



Full duplex calls

76%

- Private calls from and to dispatchers and TETRA radios
- **So** Mute microphone and speakerphone
 - Calls can be handled when the app is in background



© 2024 Neocom Software. All Rights Reserved.

Maps

Messages

TRBOnet PTT Mobile Client 2.7



Call history

- Call details
- Return recent calls





Call recording

- Call recording and instant playback (must be enabled in PoC profile)
- Access recordings via Call History
- Adjust the storage limit in the app settings

Pop-Up controls and quick actions

 Push-To-Talk, Full-Duplex calls, messaging, Request-To-Talk, Favourites

76%

sec

• Long-press a contact to open the Push-To-Talk window



Do not disturb mode

- User is not available for calls, all calls will be declined
- Status is visible to the dispatcher



© 2024 Neocom Software. All Rights Reserved.

TRBOnet PTT Mobile Client 2.7



Assign actions to hardware buttons

- Push-To-Talk, Emergency and Channel Change actions can be assigned to hardware buttons using key codes
- The application must run in the foreground and the smartphone must be unlocked





Flexible configuration

- Select which modules and modes are available to users or group of users
- Support for multiple configuration profiles
- Safety features can be enforced remotely
- User can be forced to listen to set channels





Bluetooth remote speaker microphones

Pair the device via Bluetooth

• Supported devices: AINA PTT Responder, Inrico B01

© 2024 Neocom Software. All Rights Reserved.

Inrico

Channel Switcher TeloSystems HOME CHANNEL NAME

Home channel announcement

• The app says home channel aloud for nondisplay devices, Bluetooth RSM etc. (TTS and language pack required)



Support for Telo 300K

- New user interface for the smaller screen
- Full-duplex calls, Channel change, Group and private calls, Request To Talk, Emergency alerts



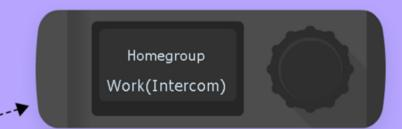
© 2024 Neocom Software. All Rights Reserved.

....



Support for Estalky E550

- New user interface for the smaller screen
- Incoming Full-duplex calls, Channel change, Group and private calls, Request To Talk, Emergency alerts



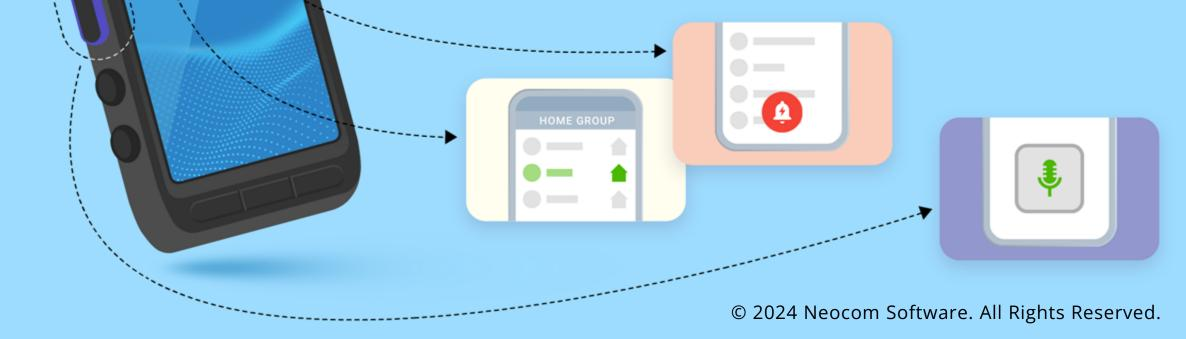


Support for landscape and portrait modes

- Open the login screen of the app and simply turn your device to select a screen orientation
- The app locks its orientation after login
- Auto rotation must be enabled on your device

Motorola Solutions Evolve LTE Handheld

• Support for dedicated Push-To-Talk, Channel Rocker and Emergency buttons.



MOTOROLA